# **LED A SERIES**

SES-A19 6W | 7W | 9W **SES-A21** 15W



## **Technical Specifications**

6W | 7W | 9W | 15W Watts:

See Reverse Size:

Lumen Output: 470lm | 550lm | 806lm | 1600lm

Warm White | 3000K CCT: Cool White |5000K

Voltage: 120V

Beam Angle: 240°

Certifications: UL | ES | FCC

E26 Base:

CRI: 80

PF: ≥0.5

Lifespan: 25,000 hours













#### **Features**

SARIN Energy is proud of its high-quality LED Bulb series. This revolutionary product adopts the latest technology, replacing traditional bulbs with energy-efficient LEDs. These bulbs are suitable for broad applications and will reduce energy bills to provide significant energy savings.



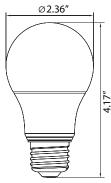




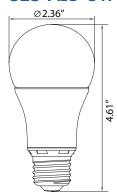


## Dimensional Diagrams (in.)

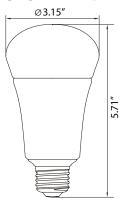
**SES-A19-6W** 



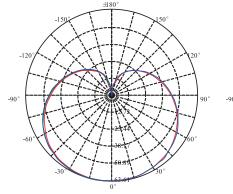
**SES-A19-9W** 

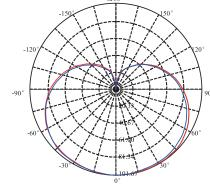


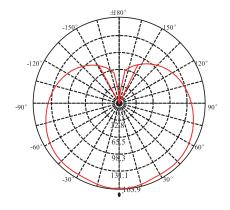
**SES-A21-15W** 



### **Isolux Diagrams**







#### **Model Numbers**

SES-A19-3000-6 SES-A19-5000-6 SES-A19-3000-9\* SES-A19-4000-9\*

SES-A21LED-3000-15 SES-A21LED-5000-15